Defibrillation with AED

High performance to satisfy your needs

In 1966, Nihon Kohden manufactured Japan's first direct current defibrillator From our long experience in this field, we provide reliable solutions for all defibrillator needs.

ActiBiphasic for TEC-7700K series

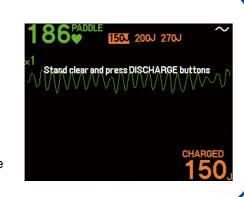


TEC-7700K series provides low energy biphasic waveform defibrillation. Biphasic waveform defibrillation requires lower energy than conventional monophasic defibrillation and causes less damage to myocardium. Biphasic technology demonstrates superior results to save the patient from sudden cardiac arrest. Nihon Kohden's unique ActiBiphasic* technology provides an improvement over most conventional biphasic circuits by employing an original T-circuit. In conventional biphasic circuits, when impedance is high, pulse width becomes wider which reduces the efficiency of defibrillation. Nihon Kohden's T-circuit actively controls the shape of the second phase waveform to maintain constant pulse width. *Patent pending

AED

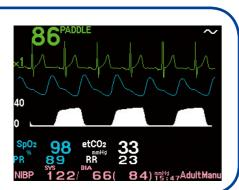
with optional voice prompt

AED (Automated External Defibrillation) is available with disposable pad adaptor cable (option) and disposable pads. When shockable rhythm is detected, TEC-7600K/7700K automatically starts charging for hands-free defibrillation. CPR timing sound is also provided. Voice prompt is optionally available for less frequent users.



Multi-parameter monitoring (option)

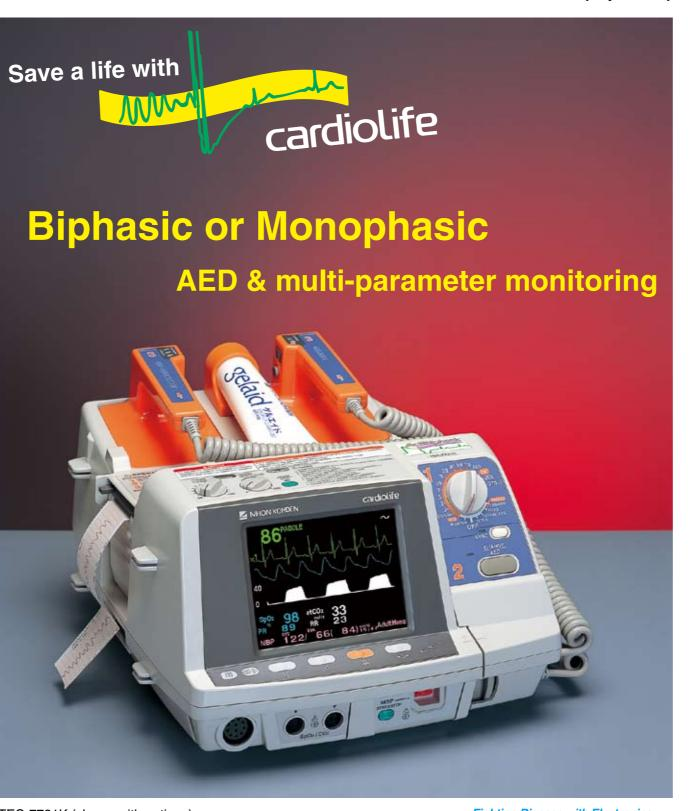
You can easily add measuring parameters such as SpO2, CO2, and NIBP with an optional unit. 3 waveforms can be displayed simultaneously on a crisp TFT color LCD screen.



cardiolife

Defibrillators

TEC-7621K/7631K (Monophasic) **TEC-7721K/7731K** (Biphasic)



TEC-7731K (shown with options)





Major options

For full list of options and consumables, see the Technical Data separately available



Cart, KD-022A Tray for cart, DI-001A



Internal paddle electrode ND-762V/763V/764V/765V/766V/ Available in six sizes (25, 35, 45,

55, 65, 75 mm dia)



Disposable pads Adult H315 P-510 Child H316 P-512 Disposable pad adaptor cable JC-765V



DSI interface unit. QI-762V. for SpO₂ and CO₂ (photo) DSI/AUX out interface unit. QI-763V, for SpO₂ or CO₂ and AUX



Reusable SpO₂ probe
BluPRO, P225F TL-201T



Defibrillator analyzer, AX-103VK





CO₂ sensor kit, P908

Disposable naso-oral adapter, for non-intubated,

Airway adapter for P908,

V922 YG-121T V923 YG-122T

for intubated R804 YG-111T

BluPRO, P203A TL-271T, P203B TL-272T, P203C TL-273T, P203D TL-274T CO₂ sensor kit, P906 TG-901T3 Airway adapter, R801



Gel holder kit, YZ-025H0



Pediatric electrode assy,



Battery charger, SB-551V



Rechargeable battery, X065 NKB-301V





ND-612V. 44 mm dia

Voice prompt unit, VP-12 lead ECG unit, AC-761VK/VA

Transmitter, ZS-900PK Transmitter interface unit. Memory card, QM-040V

for data transfer to PC Gel holder kit, YZ-025H0 Defib report viewer soft-

ware, QP-765VK

This brochure may be revised or replaced by Nihon Kohden at any time without notice.



NIHON KOHDEN CORPORATION

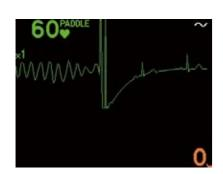
1-31-4 Nishiochiai, Shinjuku-ku, Tokyo 161-8560, Japan Phone +81 (3) 5996-8036 Fax +81 (3) 5996-8100



cardiolife — Fast and Reliable Defibrillation / Biphasic or monophasic waveform

No waiting time for defibrillation

- Fast charging 3 seconds for 200J, 5 seconds for 360J (TEC-7600K series) and 270J (TEC-7700K series) charging in AC operation
- Quick recovery 3 seconds ECG recovery shows the defibrillation result quickly.




12-lead ECG interpretation (option)

By connecting AC-761VK/VA 12-lead ECG unit, you can measure and analyze 12-lead ECG. Analysis is based on our ECAPS 12C interpretation program

which is used for our electrocardiographs. Analysis result can be saved to the memory card and reviewed on the PC with ECG viewer software.







Protection from sudden capacitor failure

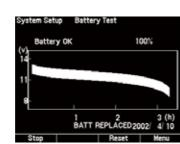
Reliable and stable operation

The high voltage capacitor is divided into thousands of individual cells to prevent sudden, total failure of the capacitor. If any part fails, the remaining cells can still provide shock. The high-voltage capacitor is automatically tested by a capacitor test program which measures the capacitance by charging and

Reliable battery operation

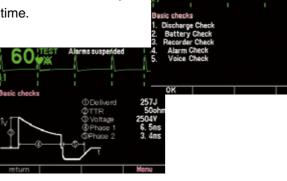
An optional NiMH (nickel metal hydride) rechargeable battery provides reliable battery operation. A new real load testing method indicates the actual remaining charge so you can know approximately how many defibrillations are available. Battery performance test

is done by simulating actual charging and discharging to accurately test the quality of the rechargeable battery.



Easy routine checking

You can easily check the instrument at any



cap-ONE, the world's first mainstream CO2 sensor, can measure EtCO₂ of non-intubated patients. It can also measure intubated patients just by changing the airway adapter. No complicated setting or warm-up time is required so you can obtain CO2 quickly and accurately. A CO₂ sensor kit, TG-901T3, is also available for intubated patients.

method on capONE (option)

Airway management with CO₂ mainstream

User-oriented unique designs

Inclined design

- The paddle holder is slightly inclined for easier placing and removing of
- Screen and operation panels are also inclined for easier viewing from a standing position.

Practical external paddles

· The paddles include child electrodes underneath the adult electrodes.



Electrode-skin contact quality is indicated by easy to see colorcoded indicators.



Convenient paddle rest

Convenient paddle rests for temporary storage of prepped external paddles.



Easy paddle change

You can change paddles easily with one connector.

TEC-7621K (with optional unit)



Telemetry networking (option)

Transmitting data

By attaching an optional ZS-900PK transmitter and QI-761V transmitter interface unit, ECG, SpO₂, CO₂ and NIBP signals can be transmitted to a Nihon Kohden telemetry monitor such as WEP-4204/4208K.



ECG waveform and annotated data from 8 seconds before to 12 seconds after defibrillation is saved automatically.

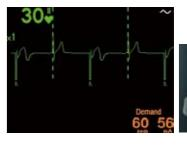
Review and reporting

Saved data can be transferred to a PC using an optional memory card, and reviewed on the PC with optional Defib Report Viewer software, QP-765VK



Noninvasive pacing (TEC-7631/7731K)

External pacing capabilities are built-in. Pacing is very effective for recovery from bradycardia after defibrillation.

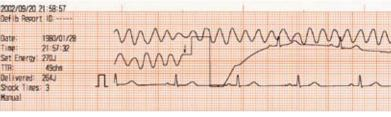





Built-in recorder

3-channel built in thermal array recorder records various defibrillation information.





Defibrillation report



Powerful battery operation

High capacity

A fully charged new battery provides at least 70 discharges at 360J (TEC-7600K series) / 270J (TEC-7700K series) or 150 minutes continuous monitoring.*

(*under specific conditions, see Technical Data)

Short charging time

It requires approx. 2 hours (maximum 3 hours) to charge with AC and power off.

Selection guide

	TEC-7621K	TEC-7631K	TEC-7721K	TEC-7731K
Monophasic/Biphasic waveform	Monophasic	Monophasic	Biphasic	Biphasic
AED	✓	✓	✓	✓
Noninvasive pacing	_	✓	_	✓
Recorder	✓	✓	✓	✓

